IEEE Power & Energy Society Switchgear Committee C37.20.7 Working Group Report 02-October-2012

The working group met on Tuesday, October 2, at 8:00AM.

Patents:

Those registered had to acknowledge the IEEE-SA rules on Patents, and therefore, review in this meeting is not required. Nevertheless, the chair displayed the Patents slides and reminded attendees of their obligations. The participants were reminded that anti-competitive issues are never allowed for discussions.

General:

The PAR for this project was approved by the IEEE-SA Standards Board on November 9, 2011.

Members introduced themselves, identified their company and their affiliation. Attendance included 28 working group members (of 31, with 1 absent and 2 excused, plus 35 guests. Attendance is as shown below:

Members / Affiliation	Members / Affiliation	Guests / Affiliation	Guests / Affiliation
C. Ball (P) – S&C	F. Mayle (P) - Technibus	H. Bannick (P) - KEMA	P. Leufkens (P) – KEMA
P. Barnhart (P) - UL	D. Mazumdar (P) - AZZ	J. Bowen (E) - Aramco	A. Livshitz (P) - Schneider
J. Baskin (P) – Federal Pacific	D. Mohla (P) – DCM Technical	M. Cannady (P) – Southern	R. Martinez (P) – CFE LAPEM
R. Boyce (P) - Eaton	Consulting	Company Services	R. Morris (P) - Eaton
R. Bugaris (E) - Rockwell	A. Morse (P) - Eaton	C. Carne (P) - Schneider	D. Moser (P) - ABB
E. Byron (P) - Schneider	T. Olsen (P) - Siemens	R. Cohn (P) - Powercon	O. Parks (P) - ABB
J. Earl (P) - ABB	M Orosz (P) - Schneider	M. Crooks (P) - Eaton	E. Peters (P) - Powell
D. Edwards (P) - Siemens	A. Patel (P) - GE	D. Dunne (P) - Schneider	R. Puckett (E) – retired
M. Flack (P) – Southern	C. Schneider (P) - Schneider	D. Elliott (P) - ABB	M. Rodriguez (P) – CEPEL -
Nuclear	J. Smith (P) - Eaton	L. Farr (A) - Eaton	Brazil
K. Flowers (P) - Siemens	P. Sullivan (P) - DuPont	B. Gerzeny (P) - Powell	A. Rowell (A) - Eaton
D. Gohil (P) - AZZ	C. Tailor (E) - Eaton	P. Gingrich (P) - AZZ	T. Schiazza (P) - Schneider
R. Hartzel (E) - Eaton	M. Valdes (P) - GE	L. Grahor (P) - Eaton	G. Schoonenberg (P) - Eaton
S. Hutchinson (P) - Shallbetter	M. Wactor (P) – Powell	J. Hansen (P) - Schneider	M. Seabrook (P) - GE
C. Kennedy (P) - Schneider	R. Warren (P) - KEMA	T. Hawkins (P) - Siemens	J. Swank (P) – Cooper
M. Lafond (P) - GE	J. Zawadzki (P) - Powertech	J. Hidaka (P) - UL	R. Tanner (P) – Schneider
D. Lemmerman (P) - Exelon		D. Hrncir (P) - Eaton	T. Tobin (P) – S&C
		A. Janssen (P) - Alliander	M. Williford (P) – Schneider
		H. Josten (P) - Siemens	L. Yacone (P) – IEEE-SA
		A. Jur (P) - Eaton	D. Yek (P) – PG&E
			L. Yonce (P) - Eaton

The minutes from the Spring, 2012 meeting were approved as distributed.

Draft 2 of the document was previously distributed. This draft is intended to cover these types of equipment:

- LV Metal-Enclosed Switchgear (C37.20.1)
- MV Metal-Clad Switchgear (C37.20.2)
- MV Metal-Enclosed Interrupter Switchgear (C37.20.3)
- Metal-Enclosed Bus (C37.23)
- MV Motor Controllers (UL 347)
- LV Motor Controllers (UL 845)
- LV Switchboard (UL 891)

Other equipment types, such as transformers, large motor drives, and others, have been suggested for inclusion. For the time being, we will focus on the types above.

In previous meetings, we had agreed that we would put the special requirements germane to a particular type of equipment in a specific normative annex for that type of equipment. To encompass other types of equipment, we have re-titled the document from covering "metal-enclosed switchgear" to "switchgear", with corresponding changes throughout the document. This was discussed and it was agreed that the generic term "switchgear" can be used.

Jim Bowen will be requested to seek input from API with respect to the recommended arcing duration for LV MCCs.

Paul Sullivan will serve as liaison between the C37.20.7 working group and the PCIC standards subcommittee.

A philosophical discussion of the direction to be pursued in the document with respect to testing of various kinds of products ensued. The minutes have been rearranged so that the various products are sequenced by their location in the document, not in the order actually discussed in the meeting.

Annex C (LV Switchgear)

• No specific discussions.

Annex D (MV MC Switchgear)

No specific discussions.

Annex E (MV MEI Switchgear)

No specific discussions.

Annex F (Outdoor equipment)

• No specific discussions.

Annex G (LV MCCs)

- Preferred duration of arcing. The suggested duration from the task force is 0.05 s, corresponding to the short-circuit duration for MCCs. It was suggested that 0.05 s might be the minimum duration, with a recommended duration that is longer. We need to consider the time duration for associated equipment, such as LV Switchgear (C37.20.1), to which the MCC may be directly connected.
- For historical purposes, the following is excerpted from the Fall 2011 minutes:

Preferred duration - this is 0.5 seconds for most equipment but for LV motor control, it is 0.050 seconds to correspond to the short-time rating of LV motor control. This suggests that UL 845 needs a test for the main bus for a short-time current duration to match equipment to which it may be connected (e.g., LV metal-enclosed switchgear). This is outside the scope of C37.20.7.

It has been previously been suggested that a reasonable recommended duration based on the clearing time of upstream protective device (the backup protection) be used. This approach might be used for other equipment types (and in fact, this was the basis of the original 0.5 s duration for medium voltage equipment. H. Josten (LVS), E. Peters (C37.23), A. Morse (MVC), J. Earl (MV MC), C. Ball (MV MEI), K. Flowers (MCCs), C. Schneider (Switchboards) will look at this issue.

• Discussion of the relative "arc rating" of the indicators used in internal arcing tests took place. At present, we do not have an equivalent "arc rating" for the indicators. It also needs be recognized that the indicator distance is 4" in C37.20.7 whereas the normal distance used in NFPA 70E is 18".

Annex H (MV MVCs)

• No specific discussions. The present text needs editorial revision but is technically adequate.

Annex I (LV Switchboards)

C37.20.7 WG minutes San Diego, CA

• Formal request to add LV Switchboards to the document has not been received but is believed to be in process. C. Schneider has provided draft text. Discussion is still needed as to preferred arcing duration.

Annex J (Metal-Enclosed Bus)

 There are major issues with respect to the practicality of having arc-resistant metal-enclosed bus. The definition of test specimen arrangement (elbows, tee taps, terminations, orientation, location of exhaust outlet, etc.) is a major topic. The task group leans toward excluding metal-enclosed bus from C37.20.7. Even if we elect to exclude it, we do need to consider the ramifications of connecting non-arc-resistant metal-enclosed bus to arc-resistant equipment.

Do we need to address metal-enclosed bus as an entity (i.e., arc-resistant bus duct) or only the connection to non-arc-resistant bus duct? By a vote of 32 to 10 of those present (including WG members and guests), we should continue working to create a means to perform internal arcing tests on metal-enclosed (C37.23) bus.

General

- <u>Accessibility type B</u> we need to have a clear marking of compartments that are accessibility type B. This is particularly important for LV equipment.
- <u>Accessibility type C</u> extensive discussions occurred about accessibility type C and the meaning of such a rating. Some users think that a type C rating would mean that the equipment would be functional with minimal rework after an arcing event (disconnection of the faulted section, cleanup of insulation, etc.). The manufacturers (in general) disagree with this, as the collateral damage to other sections after a fault in a section is quite substantial and the level of rework not minimal. Therefore, the question becomes one of constructing a valid test for type C and education of users as to what type C means and what it does not mean.

Previously, the WG had asked Mr. Bowen to query users on their demand for type C. He could not attend this meeting but at the IEEE PCIC meeting in New Orleans the week of September 24-27 that industrial users in the US see no demand for type C accessibility. It should be recognize that his discussions with users represent a small sampling but that his contacts in the petroleum and chemical industry are quite extensive. Therefore, it is felt that considerable "weight" can be applied to his information.

Discussion of whether to keep type C occurred, or whether to reconstruct type C requirements in some fashion.

Mr. Wactor will send out proposals for additional or different extended ratings for consideration by the working group.

Mr. Mohla raised concern about NFPA 70E. The revisions in work now will essentially say that any
electrical equipment, when all doors and covers are closed, is "safe" and therefore that no PPE is
needed around such equipment. He disagrees with this and wants users and manufacturers to
offer comments. The NFPA 70E schedule (in brief) is appended to these minutes.

Grounding during internal arcing tests discussion

Mr. Leufkens presented results of comparative internal arcing tests conducted with a grounded source versus tests with ungrounded source. The tests indicated that the test neutral currents are more affected by voltage imbalance between the phases (and impedance imbalance) than by the method of grounding. A question was raised relative to the implications of this on the amount of damage that is possible to the enclosure. The IEEE view has been that testing with solid grounding is needed so that there is reasonable exposure to enclosure burn-through.

Mr. Leufkens' presentation is attached to these minutes.

C37.20.7 WG minutes San Diego, CA

After extensive discussion, no conclusion was reached as to whether the tests should be grounded or ungrounded. The discussion will continue at subsequent meetings.

Participants are requested to provide comments on draft 3 to the chair by November 1. It will include changes from the Spring, 2012 and Fall, 2012 meetings, including the switchboard submittal and a draft of extended ratings.

The meeting adjourned at 11:45AM.

Report submitted by:

M. Wactor, WG Chair

NFPA 70E revision schedule:

Information provided by Mr. Mohla.

Here is the link for NFPA 2015 available on the NFPA website. I have highlighted two key dates in yellow highlighted bold red font below. Please suggest everyone to submit comments if they agree or disagree with the language in the First Draft

http://www.nfpa.org/AboutTheCodes/AboutTheCodes.asp?docnum=70E&tab=nextedition

First Draft Report Posting Date:	<mark>2/22/2013</mark>		
Public Comment Closing Date:	<mark>5/3/2013</mark>		

 Revision cycle information

 Revision Cycle:
 Annual 2014

 Revised Edition Date:
 2015

 This A2014 document will be processed under the new Regulations. For further information please see Special Notice on NFPA Regulations

First Draft (previously Report on Proposals (ROP))Public Input Closing Date:6/22/2012First Draft Report Posting Date:2/22/2013

First Draft Meeting Notices (previously ROP Meeting Notices) Electrical Safety in the Workplace, August 18-25, 2012, Denver, CO (PDF, 132.0 KB) Pre-First Draft, March 16, 2012, Teleconference

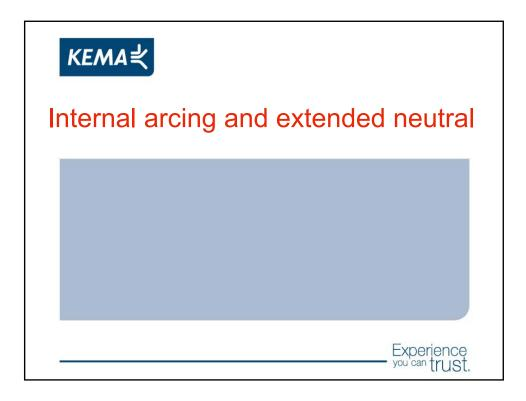
First Draft Meeting Agendas (previously ROP Meeting Agendas) pre-First Draft, March 16, 2012, Teleconference (PDF, 20.4 KB) First Draft, August 20-24, 2012, Denver, CO (PDF, 4.3 MB)

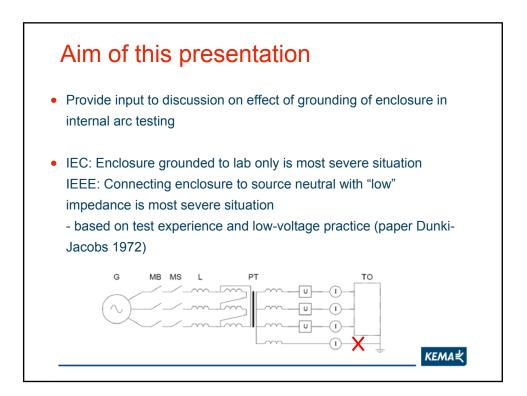
 Second Draft (previously Report on Comments (ROC))

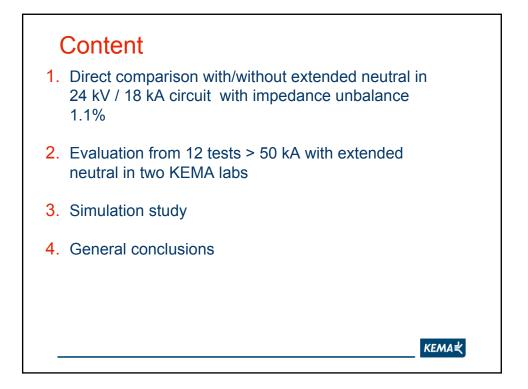
 Public Comment Closing Date:
 5/3/2013

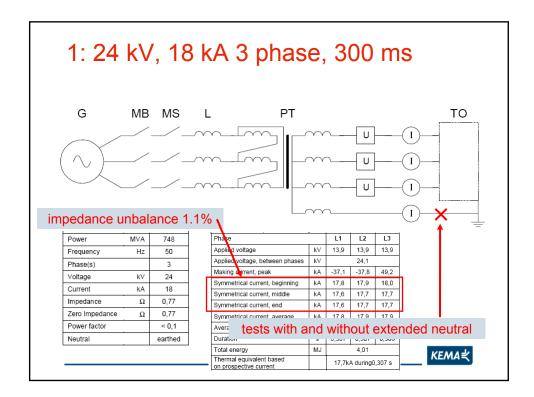
 Second Draft Report Posting Date:
 1/3/2014

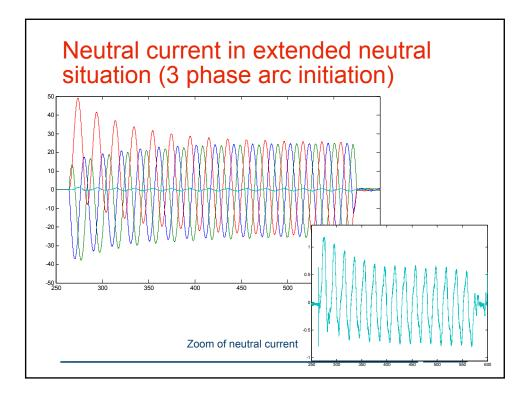
Notice of Intent to Make a Motion (NITMAM)NITMAM Closing
Date:2/7/2014NITMAM Posting
Date:4/4/2014

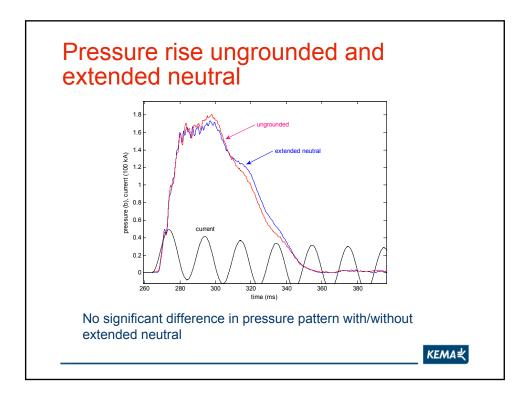


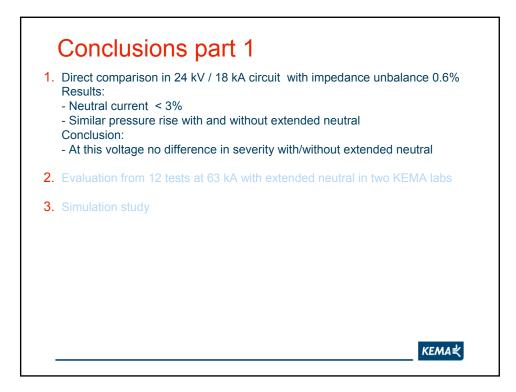












2: Comparison of 12 tests in US/NL labs with extended neutral (> 50 kA)

KEMA Usupply lab kV	avg phase	phase current deviation			max dev Ineutral	Ineutral /		
	current	from avg (%)				meana	laverage	
	kV	ka RMS	A (%)	B (%)	C (%)	%	kA RMS	%
US	8.0	61.36	-1.28	2.11	-0.83	3.39	3.40	5.5
US	8.0	62.42	-1.24	2.02	-0.78	3.26	3.53	5.7
US	7.2	51.61	0.71	0.99	-1.69	2.68	4.20	8.1
US	7.9	64.88	0.31	1.49	-1.80	3.28	5.40	8.3
NL	15.0	53.31	0.90	0.13	-1.04	1.94	0.40	0.8
NL	15.0	56.60	-0.44	1.42	-0.98	2.40	0.91	1.6
NL	15.0	56.68	-0.41	1.48	-1.07	2.55	0.96	1.7
NL	15.0	56.75	-0.89	1.59	-0.70	2.48	0.89	1.6
NL	15.0	56.82	-0.46	1.24	-0.78	2.02	1.21	2.1
NL	15.0	56.63	-0.27	1.42	-1.15	2.57	0.77	1.4
NL	15.0	56.67	-0.63	1.35	-0.72	2.07	0.89	1.6
NL	15.0	56.78	-0.58	1.57	-0.99	2.55	1.16	2.0
								VENAN
								КЕМА╡

